



2019 Grand Prix Pole Speeds related to Circuit Geometry

Introduction

It was thought that visitors to this website might be interested in a way of improving a bald list of 2019 Grand Prix Pole Speeds by showing the figures in a way related to each circuit's geometric characteristics.

In the section of this site entitled "Progress over 64 years of Grand Prix racing" the idea of a Track Factor (TF) for racing circuits was explored which would determine the Lap Speed (LS) achievable for a particular type of car. It was desired to keep the TF simple, calculated with data available to the ordinary enthusiast, although the *full* list of the elements involved was truly daunting – as shown on the Table repeated here as P.2. However, the referenced article confined itself to the input of only 2 elements:-

- Lap length (L) metres;
- Total Turning per lap (T) degrees.

The value of T is measured directly from the circuit diagram (official FIA). By identifying Right and Left turns a check can be made on the accuracy of the measurement from their difference, which must be 360° except where the track crosses over itself, as at Suzuka, where the difference is 0.

It was quickly found necessary to distinguish between "Tracks"* with flat kerbs and wide run-offs and "Streets" with hard edges (and often poor quality surfaces). The lack of easy run-off is a powerful incentive to a driver to keep something in hand to avoid damage to the car and himself.

*Including rebuilt road circuits such as Spa from 1983.

In this examination it was also necessary to separate the speeds achieved on circuits at altitudes substantially above the average:- a 500 metre cut-off was used.

2019 Grand Prix cars

For the record, the 2019 season was raced to the tightly-prescribed basic formula introduced in 2014:- 90° V6 1.6 Litre; 80 mm maximum Bore diameter; Pressure-Charged by single centrifugal compressor; maximum fuel flow rate 100 kg/hour at 10,500 RPM of fuel containing a minimum 10% ethanol; dynamotor recovering braking energy to a battery and permitting extra output of 120 kW (161 BHP) for 33.3 seconds (4 MegaJoules energy expenditure limit). Fuel ration of 110 kg for the race (revised upward from original 100 kg/hour).

By 2018 Mercedes-Benz were claiming that their PU106 Internal Combustion Engine was developing over 700 PS (690 BHP) (see Note 129). With the additional boost from the battery the total was around 850 BHP. This was in a car of rule minimum, including water, oil and driver, weighing for a Pole-setting lap little more than 750 kg. The resultant Power/Weight ratio was about 1150 BHP per Ton in a car pressed onto the surface by additional aero forces several times its weight.

2019 Mercedes-Benz W10
(Built in England)
Constructors' Champion car
and mount of
Drivers' Champion
Lewis Hamilton.



autosport.com
Continued on P.3

TABLE 1

FACTORS WHICH FIX LAP SPEEDS THROUGH A RACING SEASON

• VEHICLE SPECIFICATION

- Car } As originally designed and with original range of
- Tyres adjustments and alternatives
- Set-Up particular to a circuit, covering choice of original adjustments or alternatives to :-
 - Engine variables (egs. Valve and Ignition timing, Fuel/Air ratio)
 - Gear Ratios (Final drive and Intermediates)
 - Chassis variables (Aerodynamics, Suspension, Steering, Braking)
 - Fuel
 - Tyre type for each wheel
- Modifications during the season, beyond the original ranges, for all elements of Specification

FUEL LOAD

DRIVER

- Inherent driving ability and courage
- Rapport with the car and ability to describe its qualitative performance to the Engineer (nowadays telemetry gives the quantitative data)
- Knowledge of each circuit
- Form on-the-day and on-the-lap

• CONSUMPTION FACTORS

The Engineer and Driver can maximise lap speed at the expense of the life of :-

- Engine, Tyres, Brake-pads, Fuel
- Driver's Physical and Nervous Energy

TRACK SPECIFICATION

- Number and Lengths of Straights
- Number and Radii of Corners and their Turning Angles
- Sequence of Straights and Corners
- Changes of direction between successive Corners
- Width
- Surface Grip, Bumpiness and Cleanliness
- Camber and Banking
- Hills
- Average Atmospheric conditions (Temperature, Pressure, Humidity) for circuit geographic location (Latitude, Longitude, and Altitude) and seasonal race date
- Run-off Margins and Safety Features generally

• WEATHER

- Dry or Wet
- Atmospheric conditions on-the-lap, as variables from the circuit average
- Wind Speed, Direction and Gustiness

RACING TRAFFIC ON-THE-LAP

Continued from P.1

Modified Total Turning

In <u>Note 131B</u> an attempt was made to improve Track Factor by introducing a Factor of Difficulty (FOD) for each corner of a circuit to produce a Modified Turning Angle (TM). To introduce this subjective judgement in addition to pure objective angles in a controlled way it was necessary to write some rules. Those settled on were as follows:-

Method for determining Modified Turning Angle (TM)

Given the basic details measured for total turning (T), with Left and Right angles identified and with the <u>difference</u> checked as 360°, the Modified Turning Angles are determined as follows, by multiplying each angle by a Factor of Difficulty (FOD).

Measured Turning Angle FOD multiplication

• **40**° **or less** Measured angle **x 0** Treated as "Non-friction-limited", by the car path radiused within the road width.

Between 80° and 100°

Sharp corner meaning that the car path is radiused only in road width:-

Measured angle x 2

Radiused corner

Take angle as measured

Beteen 150° and 180°

Sharp Hairpin (as above) Measured angle x 3
Radiused Take angle as measured

• <u>Chicane</u> Measured angles x 1.5

This approach, as shown in Note 133B, gave very good results when applied to the pre-WW2 B-type ERA, particularly when related to one driver ('B. Bira').

It was therefore thought worthwhile to apply the TM idea with the above rules to 2019 results. It must be admitted that this was more difficult to judge on most current circuits, where there are no very-sharp corners compared to the typical pre-WW2 sort.

Data

The resultant figures for L and TM are recorded on P.6. In 2019 all Pole Speeds (LS) obtained in Qualification period 3 (Q3LS) were in dry weather and usable for this analysis. Of the 21 races, 13 were classed as on Tracks (T), 5 as Streets (S) and 3 at altitudes above 500 metres on Tracks.

Track Factor

A Multi-variable Regression Analysis (MRA) was carried out with L and TM as the variables affecting Q3LS on the 13 Tracks. It became clear that the Pole Speed at Silverstone was far above what could be expected from the other 12 in the sample. There was no apparent reason for this, if the "Rules" for FOD were followed honestly. The only way of progressing the situation was to put it aside and do the MRA on the 12. No distinction was made for make or driver, as figures were so close in Qualification. The result was:-

Q3LS =
$$63.064 \times (L \text{ metres})^0.266/(TM \text{ degrees})^0.128 \text{ kph}$$

with $R^2 = 0.85$.

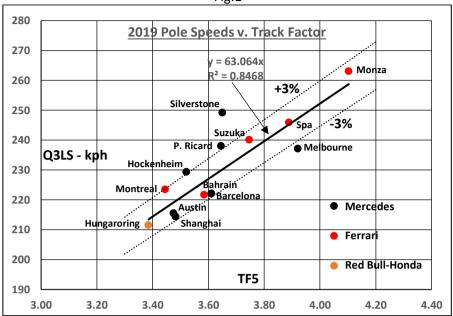
The Track Factor TF5 is therefore (L)^0.266/(TM)^0.128
This is not a very good correlation, but yields a result on the 12 race sample that

average error (Actual-Trend)/Trend = 2.2%.

[Silverstone, segregated from the other 12 in the MRA, was 8.3%.]

The figures are charted as Fig.1 on P.4 below. Makes are there identified by colour.

Fig.1



Comments applying to this chart are:-

- Q3LS in the MRA were taken as achieved, without distinguishing between makes, since it is certain that the difference was generally far below the likely scatter on this simple correlation. However, it may be significant that those by Ferrari after mid-season (Montreal, Spa, Monza, and Suzuka) average 1.6% above trend. During this period it has been alleged that Ferrari were, in some way, obtaining a higher fuel flow rate than prescribed. The FIA post-season seemed to acknowledge this.
- The Melbourne error of -4% is believed to be because the circuit is used by normal city traffic on 362 days and so the surface grip is degraded by oil droppings
- Comparing the indices of L and TM in TF5 with those of TF4 obtained from the pre-WW2 ERA B-type, they are:-

TF5 (L)^0.266/(TM)^0.128 versus TF4 (L)^0.22/(TM)^0.26. The significant difference in the TM indices is probably because the 2019 car was much less slowed by corners by reason of vastly greater braking power and surface grip.

Street circuits

The results for Street Circuits are shown on Fig.2 on P.5.



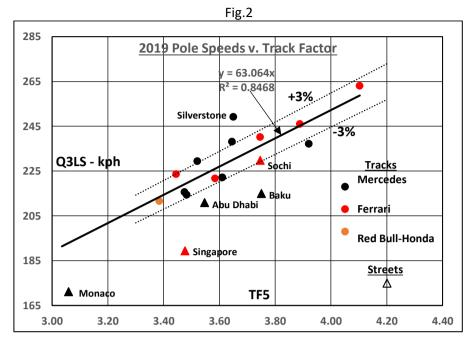
2019 Ferrari SF90

2019 Red Bull-Honda RB15



grandprix247.com

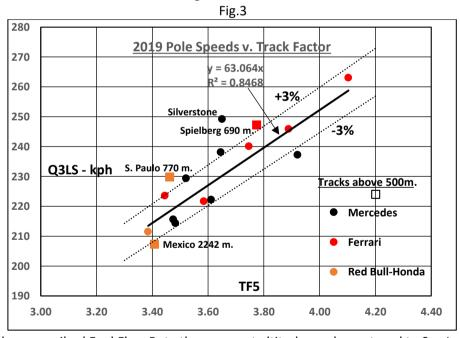
wikipedia.org



• Comment on Fig.2 is that the Ferrari Pole at Sochi was in the "questionable period", and so was Singapore.

Circuits over 500 metre altitude

The Poles at these circuits are shown on Fig. 3



 With a prescribed Fuel Flow Rate the power at altitude can be restored to Sea Level output by increasing the compressor pressure ratio. It is then a question of whether the *reduced* aero drag is offset by reduced grip in the corners. It appears that the former wins up to 700 metres but the latter at the extreme Mexican atmosphere.

Conclusions

It is hope that these "pictures" will be of interest to visitors, although the relation is not good enough to bet on!

Silverstone remains a puzzle which someone else may be able to solve.

Date 17 March 202									P.6 of 6
Title Circuit Speed	Analysis								
'EAR <u>2019</u>									
Tyres:- Pirelli only;									
Variable friction coe	fficients through the season								
Car:- Polesitter; ; M	= Mercedes. F = Ferrari. RB = Red Bull	M	F	M	M	F	M	М	RB
Driver:-; H = Hamil	ton. B = Bottas. LeC = Leclerc.	Н	LeC	В	В	V	Н	Н	Vn
V = Vettel	. Vn = Verstappen.								
	CIRCUIT	M'bourne	Bahrain	S'hai	Barcelona	M'real	P. Ricard	H'heim	Hng'ring
Altitude - Metres		11		4				111	
		297	308	288		292		296	303
Temp. degrees K	Chunch								
Type - T = Track; S =		T	T	T	T	T	T	T	T
Pole Speed Q3LS - I	<u>cph</u>	237.2	221.7	214.4	222.2	223.5	238.1	229.4	211.5
Geometry									
L = Length - metres		5303	5412	5451	4655	4361	5842	4574	4381
T = Turning - Degre	es	1290	1372	1820	1550	1080	1658	1230	1508
TM = deltaT multipl	ied by Factor of Difficulty (FOD) - Degrees	1274	2669	3399	1849	2326	2751	2169	2693
TF5 = (L)^0.266/(TM)^0.128	3.92	3.59	3.48	3.61	3.45	3.64	3.52	3.39
	, ual-Trend)*100/Trend	-4.04		-2.38				3.33	-0.93
Care Dalasitte - **	- Moreodos E - Farrari DD D-1D "	-	-	-	8.4	8.4			
	= Mercedes. F = Ferrari. RB = Red Bull	F	F	F	M	M			
	ton. B = Bottas. LeC = Leclerc.	LeC	LeC	V	В	В			
	. Vn = Verstappen.								
	CIRCUIT	Spa	Monza	Suzuka	Austin	S'stone			
Altitude - Metres		414	185	36	155	149			
Temp. degrees K		289	303	297	295	289			
Type - T = Track; S =	Street	Т	Т	Т	Т	Т			
Pole Speed Q3LS - I		245.9	263	240.1	215.6	249.2			
Geometry		2.5.5	200	2.0.2	225.0	2.5.2			
L = Length - metres		7004	5793	5807	5513	5891			
							1		
T = Turning - Degre		1592		1622		1642	1		
	ied by Factor of Difficulty (FOD) - Degrees	2416				2768			
$TF5 = (L)^0.266/(TM)$)^0.128	3.89				3.65			
Speed Error % :-(Act	ual-Trend)*100/Trend	0.27	1.64	1.61	-1.61	8.27			
				STREETS					
Car:- Polesitter; ; M	= Mercedes. F = Ferrari. RB = Red Bull	М	M	STREETS F	F	М			
	= Mercedes. F = Ferrari. RB = Red Bull ton. B = Bottas. LeC = Leclerc.			F					
Driver:-; H = Hamil	ton. B = Bottas. LeC = Leclerc.	M B	M H		F LeC	M H			
Driver:-; H = Hamil V = Vettel	ton. B = Bottas. LeC = Leclerc. . Vn = Verstappen.	В	Н	F LeC	LeC	Н			
Driver:-; H = Hamil V = Vettel	ton. B = Bottas. LeC = Leclerc.	B Baku	H Monaco	F LeC S'pore	LeC Sochi	H Abu Dhabi	1		
Driver:-; H = Hamil V = Vettel Altitude - Metres	ton. B = Bottas. LeC = Leclerc. . Vn = Verstappen.	B Baku -17	H Monaco	F LeC S'pore	LeC Sochi	H Abu Dhabi			
Driver:-; H = Hamil V = Vettel Altitude - Metres Temp. degrees K	ton. B = Bottas. LeC = Leclerc. . Vn = Verstappen. CIRCUIT	B Baku -17 285	H Monaco 2 297	F LeC S'pore	LeC Sochi 10 293	H Abu Dhabi 0 298			
Driver:-; H = Hamil V = Vettel Altitude - Metres	ton. B = Bottas. LeC = Leclerc. . Vn = Verstappen. CIRCUIT	B Baku -17	H Monaco	F LeC S'pore	LeC Sochi 10 293 S	H Abu Dhabi 0 298			
Driver:-; H = Hamil V = Vettel Altitude - Metres Temp. degrees K	ton. B = Bottas. LeC = Leclerc Vn = Verstappen. CIRCUIT = Street	B Baku -17 285	H Monaco 2 297 S	F LeC S'pore 10 301 S	LeC Sochi 10 293 S	H Abu Dhabi 0 298			
Driver:-; H = Hamil V = Vettel Altitude - Metres Temp. degrees K Type - T = Track; S =	ton. B = Bottas. LeC = Leclerc Vn = Verstappen. CIRCUIT = Street	B Baku -17 285 S	H Monaco 2 297 S	F LeC S'pore 10 301 S	LeC Sochi 10 293 S	H Abu Dhabi 0 298			
Driver:-; H = Hamil V = Vettel Altitude - Metres Temp. degrees K Type - T = Track; S = Pole Speed Q3LS - I	ton. B = Bottas. LeC = Leclerc Vn = Verstappen. CIRCUIT = Street	B Baku -17 285 S	H Monaco 2 297 S 171.2	F LeC S'pore 10 301 S	LeC Sochi 10 293 S 229.8	H Abu Dhabi 0 298 S 211			
Driver:-; H = Hamil V = Vettel Altitude - Metres Temp. degrees K Type - T = Track; S = Pole Speed Q3LS - I Geometry L = Length - metres	ton. B = Bottas. LeC = Leclerc Vn = Verstappen. CIRCUIT - Street (ph	B Baku -17 285 S 215	H Monaco 2 297 S 171.2	F LeC S'pore 10 301 S 189.4	LeC Sochi 10 293 S 229.8 5853	H Abu Dhabi 0 298 S 211 5554			
Driver:-; H = Hamil V = Vettel Altitude - Metres Temp. degrees K Type - T = Track; S = Pole Speed Q3LS - I Geometry L = Length - metres T = Turning - Degree	ton. B = Bottas. LeC = Leclerc Vn = Verstappen. CIRCUIT = Street cph es	B Baku -17 285 S 215 6003 1696	H Monaco 2 297 S 171.2 3340 1856	F LeC S'pore 10 301 S 189.4 5065 1786	Sochi 10 293 S 229.8 5853 1470	H Abu Dhabi 0 298 S 211 5554 1746			
Driver:-; H = Hamil V = Vettel Altitude - Metres Temp. degrees K Type - T = Track; S = Pole Speed Q3LS - I Geometry L = Length - metres T = Turning - Degree TM = deltaT multipl	ton. B = Bottas. LeC = Leclerc. Vn = Verstappen. CIRCUIT - Street cph es ied by Factor of Difficulty (FOD) - Degrees	B Baku -17 285 S 215 6003 1696 2332	H Monaco 2 297 S 171.2 3340 1856 3382	F LeC S'pore 10 301 S 189.4 5065 1786 2956	LeC Sochi 10 293 S 229.8 5853 1470 2225	H Abu Dhabi 0 298 S 211 5554 1746 3064			
Driver:-; H = Hamil V = Vettel Altitude - Metres Temp. degrees K Type - T = Track; S = Pole Speed Q3LS - I Geometry L = Length - metres T = Turning - Degree TM = deltaT multipl TF5 = (L)^0.266/(TM	ton. B = Bottas. LeC = Leclerc. Vn = Verstappen. CIRCUIT = Street cph es ied by Factor of Difficulty (FOD) - Degrees)^0.128	B Baku -17 285 S 215 6003 1696 2332 3.75	H Monaco 2 297 S 171.2 3340 1856 3382 3.06	F LeC S'pore 10 301 S 189.4 5065 1786 2956	LeC Sochi 10 293 S 229.8 5853 1470 2225 3.75	H Abu Dhabi 0 298 S 211 5554 1746 3064 3.55			
Driver:-; H = Hamil V = Vettel Altitude - Metres Temp. degrees K Type - T = Track; S = Pole Speed Q3LS - I Geometry L = Length - metres T = Turning - Degree TM = deltaT multipl TF5 = (L)^0.266/(TM	ton. B = Bottas. LeC = Leclerc. Vn = Verstappen. CIRCUIT - Street cph es ied by Factor of Difficulty (FOD) - Degrees	B Baku -17 285 S 215 6003 1696 2332	H Monaco 2 297 S 171.2 3340 1856 3382 3.06	F LeC S'pore 10 301 S 189.4 5065 1786 2956	LeC Sochi 10 293 S 229.8 5853 1470 2225 3.75	H Abu Dhabi 0 298 S 211 5554 1746 3064			
Driver:-; H = Hamil V = Vettel Altitude - Metres Temp. degrees K Type - T = Track; S = Pole Speed Q3LS - I Geometry L = Length - metres T = Turning - Degree TM = deltaT multipl TF5 = (L)^0.266/(TM	ton. B = Bottas. LeC = Leclerc. Vn = Verstappen. CIRCUIT = Street cph es ied by Factor of Difficulty (FOD) - Degrees)^0.128	B Baku -17 285 S 215 6003 1696 2332 3.75	H Monaco 2 297 S 171.2 3340 1856 3382 3.06	F LeC S'pore 10 301 S 189.4 5065 1786 2956	LeC Sochi 10 293 S 229.8 5853 1470 2225 3.75	H Abu Dhabi 0 298 S 211 5554 1746 3064 3.55			
Driver:-; H = Hamil V = Vettel Altitude - Metres Temp. degrees K Type - T = Track; S = Pole Speed Q3LS - I Geometry L = Length - metres T = Turning - Degree TM = deltaT multipl TF5 = (L)^0.266/(TM	ton. B = Bottas. LeC = Leclerc. Vn = Verstappen. CIRCUIT = Street cph es ied by Factor of Difficulty (FOD) - Degrees)^0.128	B Baku -17 285 S 215 6003 1696 2332 3.75	H Monaco 2 297 S 171.2 3340 1856 3382 3.06	F LeC S'pore 10 301 S 189.4 5065 1786 2956	LeC Sochi 10 293 S 229.8 5853 1470 2225 3.75	H Abu Dhabi 0 298 S 211 5554 1746 3064 3.55			
Driver:-; H = Hamil V = Vettel Altitude - Metres Temp. degrees K Type - T = Track; S = Pole Speed Q3LS - I Geometry L = Length - metres T = Turning - Degree TM = deltaT multipl TF5 = (L)^0.266/(TM	ton. B = Bottas. LeC = Leclerc. Vn = Verstappen. CIRCUIT = Street cph es ied by Factor of Difficulty (FOD) - Degrees)^0.128	B Baku -17 285 S 215 6003 1696 2332 3.75	H Monaco 2 297 S 171.2 3340 1856 3382 3.06 -11.26	F LeC S'pore 10 301 S 189.4 5065 1786 2956	LeC Sochi 10 293 S 229.8 5853 1470 2225 3.75	H Abu Dhabi 0 298 S 211 5554 1746 3064 3.55			
Driver:-; H = Hamil V = Vettel Altitude - Metres Temp. degrees K Type - T = Track; S = Pole Speed Q3LS - I Geometry L = Length - metres T = Turning - Degree TM = deltaT multipl TF5 = (L)^0.266/(TM	ton. B = Bottas. LeC = Leclerc. Vn = Verstappen. CIRCUIT = Street cph es ied by Factor of Difficulty (FOD) - Degrees)^0.128	B Baku -17 285 S 215 6003 1696 2332 3.75	H Monaco 2 297 S 171.2 3340 1856 3382 3.06 -11.26 *Vn was	F LeC S'pore 10 301 S 189.4 5065 1786 2956 3.48 -13.62	LeC Sochi 10 293 S 229.8 5853 1470 2225 3.75	H Abu Dhabi 0 298 S 211 5554 1746 3064 3.55			
Driver:-; H = Hamil V = Vettel Altitude - Metres Temp. degrees K Type - T = Track; S = Pole Speed Q3LS - I Geometry L = Length - metres T = Turning - Degree TM = deltaT multipl TF5 = (L)^0.266/(TM	ton. B = Bottas. LeC = Leclerc. Vn = Verstappen. CIRCUIT = Street cph es ied by Factor of Difficulty (FOD) - Degrees)^0.128	B Baku -17 285 S 215 6003 1696 2332 3.75 -9.08	H Monaco 2 297 S 171.2 3340 1856 3382 3.06 -11.26 *Vn was demoted from pole	F LeC S'pore 10 301 S 189.4 5065 1786 2956 3.48 -13.62	LeC Sochi 10 293 S 229.8 5853 1470 2225 3.75	H Abu Dhabi 0 298 S 211 5554 1746 3064 3.55			
Driver:-; H = Hamil V = Vettel Altitude - Metres Temp. degrees K Type - T = Track; S = Pole Speed Q3LS - I Geometry L = Length - metres T = Turning - Degre TM = deltaT multipl TF5 = (L)^0.266/(TM Speed Error % :-(Act	ton. B = Bottas. LeC = Leclerc. Vn = Verstappen. CIRCUIT = Street tph es ied by Factor of Difficulty (FOD) - Degrees)^0.128 ual-Trend)*100/Trend	B Baku -17 285 S 215 6003 1696 2332 3.75 -9.08	H Monaco 2 297 S 171.2 3340 1856 3382 3.06 -11.26 *Vn was demoted from pole VER 500 M	F LeC S'pore 10 301 S 189.4 5065 1786 2956 3.48 -13.62	LeC Sochi 10 293 S 229.8 5853 1470 2225 3.75	H Abu Dhabi 0 298 S 211 5554 1746 3064 3.55			
Driver:-; H = Hamil V = Vettel Altitude - Metres Temp. degrees K Type - T = Track; S = Pole Speed Q3LS - I Geometry L = Length - metres T = Turning - Degre TM = deltaT multipl TF5 = (L)^0.266/(TM Speed Error % :-(Act	ton. B = Bottas. LeC = Leclerc. Vn = Verstappen. CIRCUIT - Street sph es ied by Factor of Difficulty (FOD) - Degrees)^0.128 ual-Trend)*100/Trend - Mercedes. F = Ferrari. RB = Red Bull	B Baku -17 285 S 215 6003 1696 2332 3.75 -9.08	Monaco 2 297 S 171.2 3340 1856 3382 3.06 -11.26 *Vn was demoted from pole VER 500 M	F LeC S'pore 10 301 S 189.4 5065 2956 3.48 -13.62 etres RB	LeC Sochi 10 293 S 229.8 5853 1470 2225 3.75	H Abu Dhabi 0 298 S 211 5554 1746 3064 3.55			
Driver:-; H = Hamil V = Vettel Altitude - Metres Temp. degrees K Type - T = Track; S = Pole Speed Q3LS - I Geometry L = Length - metres T = Turning - Degre TM = deltaT multipl TF5 = (L)^0.266/(TM Speed Error % :-(Act	ton. B = Bottas. LeC = Leclerc. Vn = Verstappen. CIRCUIT - Street sph es ied by Factor of Difficulty (FOD) - Degrees)^0.128 ual-Trend)*100/Trend - Mercedes. F = Ferrari. RB = Red Bull ton. B = Bottas. LeC = Leclerc.	B Baku -17 285 S 215 6003 1696 2332 3.75 -9.08	H Monaco 2 297 S 171.2 3340 1856 3382 3.06 -11.26 *Vn was demoted from pole VER 500 M	F LeC S'pore 10 301 S 189.4 5065 1786 2956 3.48 -13.62	LeC Sochi 10 293 S 229.8 5853 1470 2225 3.75	H Abu Dhabi 0 298 S 211 5554 1746 3064 3.55			
Driver:-; H = Hamil V = Vettel Altitude - Metres Temp. degrees K Type - T = Track; S = Pole Speed Q3LS - I Geometry L = Length - metres T = Turning - Degre TM = deltaT multipl TF5 = (L)^0.266/(TM Speed Error % :-(Act	ton. B = Bottas. LeC = Leclerc. Vn = Verstappen. CIRCUIT = Street sph es ided by Factor of Difficulty (FOD) - Degrees)^0.128 ual-Trend)*100/Trend = Mercedes. F = Ferrari. RB = Red Bull ton. B = Bottas. LeC = Leclerc. Vn = Verstappen.	B Baku -17 285 S 215 6003 1696 2332 3.75 -9.08	H Monaco 2 297 S 171.2 3340 1856 3382 3.06 -11.26 *Vn was demoted from pole VER 500 M RB Vn*	F LeC S'pore 10 301 S 189.4 5065 1786 2956 3.48 -13.62 etres RB	LeC Sochi 10 293 S 229.8 5853 1470 2225 3.75	H Abu Dhabi 0 298 S 211 5554 1746 3064 3.55			
Driver:-; H = Hamil V = Vettel Altitude - Metres Temp. degrees K Type - T = Track; S = Pole Speed Q3LS - I Geometry L = Length - metres T = Turning - Degre TM = deltaT multipl TF5 = (L)^0.266/(TM Speed Error % :-(Act	ton. B = Bottas. LeC = Leclerc. Vn = Verstappen. CIRCUIT - Street sph es ied by Factor of Difficulty (FOD) - Degrees)^0.128 ual-Trend)*100/Trend - Mercedes. F = Ferrari. RB = Red Bull ton. B = Bottas. LeC = Leclerc.	B Baku -17 285 S 215 6003 1696 2332 3.75 -9.08 P LeC S'berg	H Monaco 2 297 S 171.2 3340 1856 3382 3.06 -11.26 *Vn was demoted from pole VER 500 M RB Vn* Mexico	F LeC S'pore 10 301 S 189.4 5065 1786 2956 3.48 -13.62 etres RB Vn	LeC Sochi 10 293 S 229.8 5853 1470 2225 3.75 -2.75	H Abu Dhabi 0 298 S 211 5554 1746 3064 3.55			
Driver:-; H = Hamil V = Vettel Altitude - Metres Temp. degrees K Type - T = Track; S = Pole Speed Q3LS - I Geometry L = Length - metres T = Turning - Degre TM = deltaT multipl TF5 = (L)^0.266/(TM Speed Error % :-(Act Car:- Polesitter; ; M Driver:-; H = Hamil V = Vettel	ton. B = Bottas. LeC = Leclerc. Vn = Verstappen. CIRCUIT = Street sph es ided by Factor of Difficulty (FOD) - Degrees)^0.128 ual-Trend)*100/Trend = Mercedes. F = Ferrari. RB = Red Bull ton. B = Bottas. LeC = Leclerc. Vn = Verstappen.	B Baku -17 -285 S -215 -6003 1696 2332 3.75 -9.08 -F -LeC S'berg -690	H Monaco 2 297 S 171.2 3340 1856 3382 3.06 -11.26 *Vn was demoted from pole VER 500 M RB Vn* Mexico 2242	F LeC S'pore 10 301 S 189.4 5065 1786 2956 3.48 -13.62 etres RB Vn	LeC Sochi 10 293 S 229.8 5853 1470 2225 3.75 -2.75	H Abu Dhabi 0 298 S 211 5554 1746 3064 3.55			
Driver:-; H = Hamil V = Vettel Altitude - Metres Temp. degrees K Type - T = Track; S = Pole Speed Q3LS - I Geometry L = Length - metres T = Turning - Degre TM = deltaT multipl TF5 = (L)^0.266/(TM Speed Error % :-(Act	ton. B = Bottas. LeC = Leclerc. Vn = Verstappen. CIRCUIT = Street sph es ided by Factor of Difficulty (FOD) - Degrees)^0.128 ual-Trend)*100/Trend = Mercedes. F = Ferrari. RB = Red Bull ton. B = Bottas. LeC = Leclerc. Vn = Verstappen.	B Baku -17 285 S 215 6003 1696 2332 3.75 -9.08 P LeC S'berg	H Monaco 2 297 S 171.2 3340 1856 3382 3.06 -11.26 *Vn was demoted from pole VER 500 M RB Vn* Mexico 2242	F LeC S'pore 10 301 S 189.4 5065 1786 2956 3.48 -13.62 etres RB Vn	LeC Sochi 10 293 S 229.8 5853 1470 2225 3.75 -2.75	H Abu Dhabi 0 298 S 211 5554 1746 3064 3.55			
Driver:-; H = Hamil V = Vettel Altitude - Metres Temp. degrees K Type - T = Track; S = Pole Speed Q3LS - I Geometry L = Length - metres T = Turning - Degre TM = deltaT multipl TF5 = (L)^0.266/(TM Speed Error % :-(Act Car:- Polesitter; ; M Driver:-; H = Hamil V = Vettel	ton. B = Bottas. LeC = Leclerc. Vn = Verstappen. CIRCUIT = Street sph es ied by Factor of Difficulty (FOD) - Degrees)^0.128 ual-Trend)*100/Trend = Mercedes. F = Ferrari. RB = Red Bull ton. B = Bottas. LeC = Leclerc. Vn = Verstappen. CIRCUIT	B Baku -17 -285 S -215 -6003 1696 2332 3.75 -9.08 -F -LeC S'berg -690	H Monaco 2 297 S 171.2 3340 1856 3382 3.06 -11.26 *Vn was demoted from pole VER 500 M RB Vn* Mexico 2242	F LeC S'pore 10 301 S 189.4 5065 1786 2956 3.48 -13.62 etres RB Vn	LeC Sochi 10 293 S 229.8 5853 1470 2225 3.75 -2.75	H Abu Dhabi 0 298 S 211 5554 1746 3064 3.55			
Driver:-; H = Hamil V = Vettel Altitude - Metres Temp. degrees K Type - T = Track; S = Pole Speed Q3LS - I Geometry L = Length - metres T = Turning - Degre TM = deltaT multipl TF5 = (L)^0.266/(TM Speed Error % :-(Act Car:- Polesitter; ; M Driver:-; H = Hamil V = Vettel Altitude - Metres Temp. degrees K Type - T = Track; S =	ton. B = Bottas. LeC = Leclerc. Vn = Verstappen. CIRCUIT = Street sph es ied by Factor of Difficulty (FOD) - Degrees)^0.128 ual-Trend)*100/Trend = Mercedes. F = Ferrari. RB = Red Bull ton. B = Bottas. LeC = Leclerc. Vn = Verstappen. CIRCUIT = Street	B Baku -17 -285 S -215 -6003 1696 2332 3.75 -9.08 -F LeC S'berg -690 -290	H Monaco 2 297 S 171.2 3340 1856 3382 3.06 -11.26 *Vn was demoted from pole VER 500 M RB Vn* Mexico 2242 297 T	F LeC S'pore 10 301 S 189.4 5065 1786 2956 3.48 -13.62 etres RB Vn S.Paulo 770 293	LeC Sochi 10 293 S 229.8 5853 1470 2225 3.75 -2.75	H Abu Dhabi 0 298 S 211 5554 1746 3064 3.55			
Driver:-; H = Hamil V = Vettel Altitude - Metres Temp. degrees K Type - T = Track; S = Pole Speed Q3LS - I Geometry L = Length - metres T = Turning - Degre TM = deltaT multipl TF5 = (L)^0.266/(TM Speed Error % :-(Act Car:- Polesitter; ; M Driver:-; H = Hamil V = Vettel Altitude - Metres Temp. degrees K Type - T = Track; S = Pole Speed Q3LS - I	ton. B = Bottas. LeC = Leclerc. Vn = Verstappen. CIRCUIT = Street sph es ied by Factor of Difficulty (FOD) - Degrees)^0.128 ual-Trend)*100/Trend = Mercedes. F = Ferrari. RB = Red Bull ton. B = Bottas. LeC = Leclerc. Vn = Verstappen. CIRCUIT = Street	B Baku -17 -285 S -215 -6003 1696 2332 3.75 -9.08 P LeC S'berg 690 290 T	H Monaco 2 297 S 171.2 3340 1856 3382 3.06 -11.26 *Vn was demoted from pole VER 500 M RB Vn* Mexico 2242 297 T	F LeC S'pore 10 301 S 189.4 5065 1786 2956 3.48 -13.62 etres RB Vn S.Paulo 770 293	LeC Sochi 10 293 S 229.8 5853 1470 2225 3.75 -2.75	H Abu Dhabi 0 298 S 211 5554 1746 3064 3.55			
Driver:-; H = Hamil V = Vettel Altitude - Metres Temp. degrees K Type - T = Track; S = Pole Speed Q3LS - I Geometry L = Length - metres T = Turning - Degre TM = deltaT multipl TF5 = (L)^0.266/(TM Speed Error % :-(Act Car:- Polesitter; ; M Driver:-; H = Hamil V = Vettel Altitude - Metres Temp. degrees K Type - T = Track; S = Pole Speed Q3LS - I Geometry	ton. B = Bottas. LeC = Leclerc. Vn = Verstappen. CIRCUIT = Street sph es ied by Factor of Difficulty (FOD) - Degrees)^0.128 ual-Trend)*100/Trend = Mercedes. F = Ferrari. RB = Red Bull ton. B = Bottas. LeC = Leclerc. Vn = Verstappen. CIRCUIT = Street	B Baku -17 -285 S -215 -6003 1696 -2332 -9.08 -9.08 F LeC S'berg -690 -290 -7 -247.2	H Monaco 2 297 S 171.2 3340 1856 3382 3.06 -11.26 *Vn was demoted from pole VER 500 M RB Vn* Mexico 2242 297 T 207.3	F LeC S'pore 10 301 S 189.4 5065 1786 2956 3.48 -13.62 etres RB Vn S.Paulo 770 293 T	LeC Sochi 10 293 S 229.8 5853 1470 2225 3.75 -2.75	H Abu Dhabi 0 298 S 211 5554 1746 3064 3.55			
Driver:-; H = Hamil V = Vettel Altitude - Metres Temp. degrees K Type - T = Track; S = Pole Speed Q3LS - I Geometry L = Length - metres T = Turning - Degre TM = deltaT multipl TF5 = (L)^0.266/(TM Speed Error % :-(Act Car:- Polesitter; ; M Driver:-; H = Hamil V = Vettel Altitude - Metres Temp. degrees K Type - T = Track; S = Pole Speed Q3LS - I Geometry L = Length - metres	ton. B = Bottas. LeC = Leclerc. Vn = Verstappen. CIRCUIT = Street sph es ied by Factor of Difficulty (FOD) - Degrees)^0.128 ual-Trend)*100/Trend = Mercedes. F = Ferrari. RB = Red Bull ton. B = Bottas. LeC = Leclerc. Vn = Verstappen. CIRCUIT = Street sph	B Baku -17 -285 S -215 -6003 1696 2332 3.75 -9.08 -9.0	H Monaco 2 297 S 171.2 3340 1856 3382 3.06 -11.26 *Vn was demoted from pole VER 500 M RB Vn* Mexico 2242 297 T 207.3	F LeC S'pore 10 301 S 189.4 5065 1786 2956 3.48 -13.62 etres RB Vn S.Paulo 770 293 T 229.8	LeC Sochi 10 293 S 229.8 5853 1470 2225 3.75 -2.75	H Abu Dhabi 0 298 S 211 5554 1746 3064 3.55			
Driver:-; H = Hamil V = Vettel Altitude - Metres Temp. degrees K Type - T = Track; S = Pole Speed Q3LS - I Geometry L = Length - metres T = Turning - Degre TM = deltaT multipl TF5 = (L)^0.266/(TM Speed Error % :-(Act Car:- Polesitter; ; M Driver:-; H = Hamil V = Vettel Altitude - Metres Temp. degrees K Type - T = Track; S = Pole Speed Q3LS - I Geometry L = Length - metres T = Turning - Degree	ton. B = Bottas. LeC = Leclerc. Vn = Verstappen. CIRCUIT = Street cph es lied by Factor of Difficulty (FOD) - Degrees)^0.128 ual-Trend)*100/Trend = Mercedes. F = Ferrari. RB = Red Bull ton. B = Bottas. LeC = Leclerc. Vn = Verstappen. CIRCUIT = Street cph es	B Baku -17 -285 S -215 -6003 -1696 -2332 -3.75 -9.08	H Monaco 2 297 S 171.2 3340 1856 3382 3.06 -11.26 *Vn was demoted from pole VER 500 M RB Vn* Mexico 2242 297 T 207.3 4304 1430	F LeC S'pore 10 301 S 189.4 5065 1786 2956 3.48 -13.62 Etres RB Vn S.Paulo 770 293 T 229.8 4309 1398	LeC Sochi 10 293 S 229.8 5853 1470 2225 3.75 -2.75	H Abu Dhabi 0 298 S 211 5554 1746 3064 3.55			
Driver:-; H = Hamil V = Vettel Altitude - Metres Temp. degrees K Type - T = Track; S = Pole Speed Q3LS - I Geometry L = Length - metres T = Turning - Degre TM = deltaT multipl TF5 = (L)^0.266/(TM Speed Error % :-(Act Car:- Polesitter; ; M Driver:-; H = Hamil V = Vettel Altitude - Metres Temp. degrees K Type - T = Track; S = Pole Speed Q3LS - I Geometry L = Length - metres T = Turning - Degree TM = deltaT multipl	ton. B = Bottas. LeC = Leclerc. Vn = Verstappen. CIRCUIT = Street cph es lied by Factor of Difficulty (FOD) - Degrees)^0.128 ual-Trend)*100/Trend = Mercedes. F = Ferrari. RB = Red Bull ton. B = Bottas. LeC = Leclerc. Vn = Verstappen. CIRCUIT = Street cph es lied by Factor of Difficulty (FOD) - Degrees	B Baku -17 -285 S -215 -6003 -1696 -2332 -3.75 -9.08 F LeC S'berg -690 -290 -7 -247.2 -4326 -894 -1121	H Monaco 2 297 S 171.2 3340 1856 3382 3.06 -11.26 *Vn was demoted from pole VER 500 M RB Vn* Mexico 2242 297 T 207.3 4304 1430 2460	F LeC S'pore 10 301 S 189.4 5065 1786 2956 3.48 -13.62 etres RB Vn S.Paulo 770 293 T 229.8 4309 1398 2180	LeC Sochi 10 293 S 229.8 5853 1470 2225 3.75 -2.75	H Abu Dhabi 0 298 S 211 5554 1746 3064 3.55			
Driver:-; H = Hamil V = Vettel Altitude - Metres Temp. degrees K Type - T = Track; S = Pole Speed Q3LS - I Geometry L = Length - metres T = Turning - Degre TM = deltaT multipl TF5 = (L)^0.266/(TM Speed Error % :-(Act Car:- Polesitter; ; M Driver:-; H = Hamil V = Vettel Altitude - Metres Temp. degrees K Type - T = Track; S = Pole Speed Q3LS - I Geometry L = Length - metres T = Turning - Degree	ton. B = Bottas. LeC = Leclerc. Vn = Verstappen. CIRCUIT = Street cph es lied by Factor of Difficulty (FOD) - Degrees)^0.128 ual-Trend)*100/Trend = Mercedes. F = Ferrari. RB = Red Bull ton. B = Bottas. LeC = Leclerc. Vn = Verstappen. CIRCUIT = Street cph es lied by Factor of Difficulty (FOD) - Degrees	B Baku -17 -285 S -215 -6003 -1696 -2332 -3.75 -9.08	H Monaco 2 297 S 171.2 3340 1856 3382 3.06 -11.26 *Vn was demoted from pole VER 500 M RB Vn* Mexico 2242 297 T 207.3 4304 1430 2460	F LeC S'pore 10 301 S 189.4 5065 1786 2956 3.48 -13.62 etres RB Vn S.Paulo 770 293 T 229.8 4309 1398 2180	LeC Sochi 10 293 S 229.8 5853 1470 2225 3.75 -2.75	H Abu Dhabi 0 298 S 211 5554 1746 3064 3.55			